









SPEAC Training series on EU Product Safety Rules SPEAC培训系列:欧盟产品安全规则

### Overview of the EU's Product Safety Control System 欧盟市场监管体系及企业实践培训会

20 October 2021 2021年10月20日

This video has been recorded with the consent of all speakers for replay and sharing for educational purposes.

本视频的录制、回放和教育用途的分享已征得所有演讲者同意。













Orsolya CSORBA

Counsellor, Delegation of the European Union to China

欧洲联盟驻华代表团 参赞



Change Gong | 常表 成都市标准化研究院 院长 President of Chengdu Institute of Standardization



Gerhard WEIHS
SPEAC Team Leader
SPEAC项目负责人

### Opening & Welcome 欢迎 & 致辞



### 欢迎参加SPEAC培训课程 Welcome to SPEAC

对于企业而言,明确产品安全法规,了解如何 遵守产品安全要求,是一项极具挑战性的任务。

- SPEAC项目由欧盟委员会司法与消费者总司 (DG JUST) 启动,旨在帮助中国企业了解 欧盟对非食用消费品的安全要求。
- 玩具和婴童用品、电子和家电产品是SPEAC 项目重点关注的领域。







#### **Orsolya CSORBA**

Counsellor Delegation of the European Union to China 欧洲联盟驻华代表团 参赞

It can be challenging to identify rules and understand how to comply with requirements for product safety.



- The Directorate General of Justice and Consumers (DG JUST) of the European Commission has launched the SPEAC project to inform Chinese businesses about European safety requirements for non-food consumer products.
- Toys and Childcare products, Electrical and household products are priority product groups of the SPEAC project.

### Opening & Welcome 欢迎 & 致辞











Change Gong | 常汞

President of Chengdu Institute of Standardization | 成都市标准化研究院 院长







# Overview of the EU's Product Safety Control System 欧盟市场监管体系及企业实践培训会



John LAWRANCE
SPEAC Senior Product
Safety Key Expert
SPEAC产品安全核心专家



Torben RAHBEK
SPEAC Senior Product
Safety Expert
SPEAC产品安全高级专家









# Overview of the EU's Product Safety Control System 欧盟市场监管体系及企业实践培训会

- 1. The market surveillance system in the EU 欧盟市场监管体系
- 2. Practical checks and tips for manufacturers 制造商在实践中进行核实和建议
- 3. Post market supervision 上市后监督

Please ask questions in the chat. 请在聊天窗中进行提问。











# The market surveillance system in the EU 欧盟的市场监管体系





# The EU's concept of market supervision 欧盟的市场监管理念

Based on a liberal approach to the market which emphasises the responsibilities of businesses themselves and minimises interventions by the State unless strictly necessary.

基于欧盟市场的自由贸易原则,强调企业自身的责任;除非绝对必要,尽量减少国家干预。











### Who is responsible for product safety? 谁为产品安全负责?

- No permissions or authorisations
   无需许可或授权
- CE mark is not an approval mark from a third party organisation
   CE标志不是第三方机构颁发的认证标志
- The special responsibility of the manufacturer
   制造商的特别职责
- Responsibility throughout the chain of distribution
   分销链各方的职责

















### The EU's market surveillance system

#### 欧盟的市场监管体系

- Delivered at EU Member State level 在欧盟成员国层级进行的市场监管
  - Routine checks and sampling at random 例行检查和抽样
  - lnvestigation of consumer complaints 调查客
  - Investigation of fires and accidents caused by products 针对产品安全造成的事故进行调查
  - No pre-market inspection or certification 没有上市前检查或认证
- Coordination at EU level 在欧盟层级的协作





List of EU market surveillance authorities for safety of products 欧盟市场监管机构名 单 (产品安全) => https://ec.europa.eu/growth/single-market/goods/building-blocks/market-surveillance/organisation\_da







#### Market surveillance – summary 市场监管——综述

- they make sure that products placed on the market are monitored 确保投放到市场的产品受到监控
- the marking and documentation requirements have been respected 遵守标识和文件要求
- products have been designed and manufactured in accordance with EU requirements 产品按照欧盟的要求设计和制造
- procedures are put in place for following up complaints and monitoring accidents 制定了跟进投诉和监测事故的程序





#### Market surveillance – summary 市场监管——综述

- Step 1. Visual inspection and Declaration of conformity check
   第一步。目视检查和查验符合性声明
- Step 2. Technical file check 第二步。查验技术文件
- Step 3. Independent testing at a test laboratory 第三步。在测试机构进行独立测试
- Step 4. If product fails, analysis of risks and appropriate action taken 第四步。如果产品不符合要求,进行风险分析并采取相应的措施











# Market surveillance – what can the manufacturer do? 市场监管——制造商能做什么?

- Ensure you are informed if a product is subject to market surveillance 如果产品受到市场监管,确保能够接到相关通知
- Send the importer a correct and complete 'Declaration of conformity' 向进口商发送正确完整的"符合性声明"
- Be in a position to send the technical documentation
   做好发送技术文档的准备











### **Cooperation - Member States** and Commission

#### 合作——欧盟成员国和委员会之间

 Inter-dependent relationship between the European Commission and EU Member States

欧盟委员会与欧盟成员国之间相互依存的关系

- The role of the Consumer Safety Network
   "消费者安全网络"的作用
- Technical coordination 技术协调


















### Customs and market surveillance 海关和市场监管

- Checking goods at point of entry into the EU 在欧盟的入境点检查货物
  Customs can decide to suspend the release
- of a product 海关可决定暂停放行产品 Customs inform market surveillance 海关通知市场监管机构 3 days investigation allowed 有3天时间进行调查 Goods could be banned

- 货物可能被禁入
- Manufacturer should keep in contact with importer 制造商应与进口商保持联系











#### Looking at the legal position 法律法规之间的关系

- The relationship between laws and standards法律 法规和标准之间的关系
  - Laws **must** be followed **必须遵守**相关法律法规
  - Standards can be followed 选择性执行相关标准
- Product Specific laws (e.g. Covering toys and electrical products)
   特定产品的法律法规(比如,玩具和电子电器产 品的法律法规)
- It is the 'essential requirements' which the laws seek to control 法律法规试图控制的是"基本要求"







- General Product Safety Directive (GPSD)
   通用产品安全指令 (GPSD)
- Ensures all products are covered 确保涵盖了所有产品
- Product specific laws take precedence 优先考虑产品具体的法律法规
- Will now look at one law by way of example
   以一项法律为例进行研究











What is a toy?什么是玩具?

This Directive shall apply to products designed or intended, whether or not exclusively, for use in play by children under 14 years of age (hereinafter referred to as toys).

本指令适用于设计或预定供14岁以下儿童玩耍时使用的产品,也适用于不是专门设计供玩耍、但具有玩耍功能的供14岁以下儿童使用的产品。











SPEAC Knowledge video|SPEAC知识大讲堂小视频 => <a href="https://speac-project.eu/freetrainingservices/what-is-a-toy-and-how-to-verify-this/">https://speac-project.eu/freetrainingservices/what-is-a-toy-and-how-to-verify-this/</a>







.... toys may not be placed on the market unless they comply with the essential safety requirements as far as the general safety requirement is concerned and, any particular safety requirement...'.

……除非玩具符合通用安全规定的基本安全要求 并考虑了所有的特殊安全要求,否则不得投放市 场……"。











Toys, including the chemicals they contain, shall not jeopardise the safety or health of users or third parties when they are used as intended or in a foreseeable way, bearing in mind the behaviour of children.

玩具及其包含的化学品应保证儿童按预定方式使 用玩具、或考虑到儿童的正常行为而使用玩具时, 不应损害使用者或第三者的安全或健康。











Important concepts:

重要概念:

Toys shouldn't present a safety or health risk

玩具不应存在安全或健康风险

Judgement as to the safety or health risk made keeping in mind the normal behaviour of children

依据儿童的正常行为判断安全或健康风险












#### What is safe? 何为安全?

- Harmonised standards Developed by a standardisation institute mandated by the European Commission 协调标准——由欧盟委员会委任的标准化机构制定
- Products which meet the requirements of the harmonised standards are assumed to comply with the legal 'essential requirements' 符合协调标准要求的产品可推定其符合法律 法规的"基本要求"





#### General Product safety 通用产品安全







- only place products which are safe on the market
   仅向市场投放安全的产品
- inform consumers of any risks associated with the products they supply 告知消费者与所供产品相关的所有风险
- make sure any dangerous products present on the market can be traced 确保市场上存在的所有危险产品都可追溯











# Practical checks and tips for manufacturers 制造商在实践中进行核实和建议











### Applying the rules in practice 在实践中运用规则

EU product safety legislation – the basic principles: 欧盟产品安全的法律法规——基本原则:

- All products must be safe.
   所有产品必须是安全的。
- The manufacturer must be able to document this.
   制造商必须能对此进行记录。
- The manufacturer must react if products are unsafe.

如果产品不安全,制造商必须进行回应。











#### Making safe products 制造安全的产品

Identify directive 确定适用的指令

Identify standards 确定适用的标准

Identify relevant safety requirements 确定相关的安全要求

Test (check that safety requirements are fulfilled)
测试(核实满足了安全要求)

Compile technical documentation 编写技术文档



SPEAC Knowledge video on product safety and CE marking SPEAC知识大讲堂关于产品安全和CE标志的培训视频=> <a href="https://speac-project.eu/freetrainingservices/product-safety-and-ce-marking/">https://speac-project.eu/freetrainingservices/product-safety-and-ce-marking/</a>

Declaration of Conformity, CE marking 符合性声明,CE标 志

## Finding the applicable directives 查找适用的指令

European Commission's website with overview of directives 欧盟委员会的网站上有指令的概述

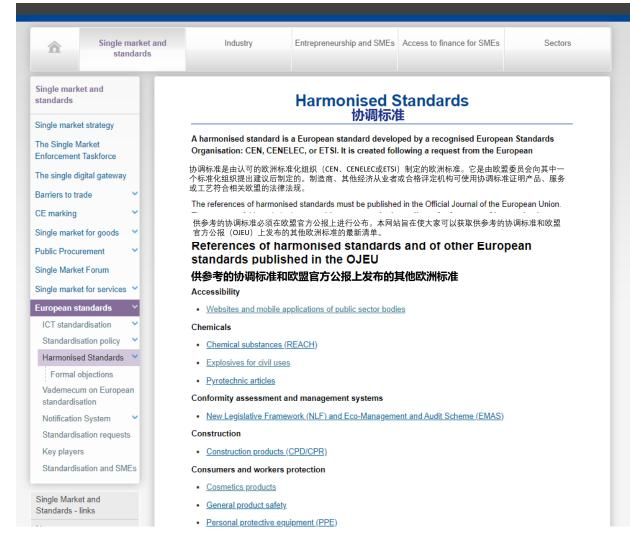
https://ec.europa.eu/growth/singlemarket/europeanstandards/harmonised-standards\_en











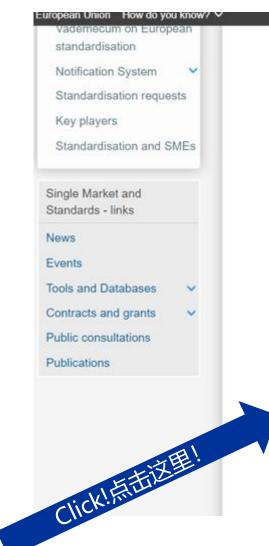
### Finding the applicable directives 查找适用的指令

Low Voltage Directive 《低电压指令》









Conformity assessment and management systems

New Legislative Framework (NLF) and Eco-Management and Audit Scheme (EMAS)

Construction

Construction products (CPD/CPR)

Consumers and workers protection

· Cosmetics products

· General product safety

Personal protective equipment (PPE)

· Toys safety

**Energy efficiency** 

Ecodesign and energy labelling

Electric and electronic engineering 电子电气工程

• Electromagnetic compatibility (EMC) 电磁兼容指令 (EMC)

• Equipment for explosive atmospheres (ATEX) 防爆指令 (ATEX)

• Low Voltage (LVD) 低电压指令 (LVD)

• Restriction of the use of certain hazardous substances (RoHS) 电气、电子设备中限制使用

其此右宝物压性今(PoUC)

Healthcare engineering

某些有害物质指令 (RoHS)

This initiative is funded by the European Union 本项目由欧盟提供资助







# Finding the applicable directives 查找适用的指令

Read the text of the directive 阅读指令相关内容

#### 依据:

2014年2月26日欧洲议会和理事会发布的指令 2014/35/EU:关于协调各成员国上市的用于特定电压范 围内的电气设备的法律(重新制定)。**自2016年4月20 日起实施。** 

2014年3月29日, 官方公报 L 96号。

#### 替代指令:

2006年12月12日欧洲议会和理事会发布的指令 2006/95/EC: 关于协调各成员国用于特定电压范围内的 电气设备的法律。

2006年12月27日发布的官方公告L 374号。



This initiative is funded by the European Union 本项目由欧盟提供资助







Entrepreneurship and SMEs | Access to finance for SMEs



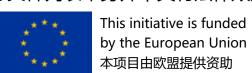
Sectors

### Finding the applicable directives 查找适用的指令

Or find the list of harmonised standards in different formats 或者查找不同文件格式的协调标准列表

下面的参考文件列表汇总了欧盟委员会在《欧盟官方公报》 上发布的可供参考的协调标准。它复制了L类或C类官方公报中已经 发布的信息。生成的文件列表中包含了所有的可供参考的协调标准, 这些协调标准与已经从官方公报中撤回的协调标准一起,共同提供了 符合性推定。

欧盟委员会提供的参考文件列表仅供参考。尽管他们已竭尽所能做好 预防措施,以确保参考文件列表定期更新且尽量准确,但仍可能会出 现错误,并且在某个特定的时间节点这份参考文件列表可能不完整。 参考文件列表本身并不具有法律效力。 Click!点击这里!





#### Low voltage (LVD)

#### Directive 2014/35/EU

Industry

Short name简称	Low voltage (LVD) 低电压指令 (LVD)
Base: 依据	Directive 2014/35/EU of the European Parliament and of the Council of 26 February 2014 on the harmonisation of the laws of the Member States relating to the making available on the market of electrical equipment designed for use within certain voltage limits (recast). Applicable from 20 April 2016.  OJ L 96, 29 March 2014

The summary below consolidates the references of harmonised standards published by the Commission in the Official Journal of the European Union (OJ). It reproduces information already published in the L or C series of the OJ. It contains all references which, when the summary was generated, still provided a presumption of conformity together with references already withdrawn from the OJ.

The Commission services provide this summary for information purposes only. Although they take every possible precaution to ensure that the summary is updated regularly and is correct, errors may occur and the summary may not be complete at a certain point in time. The summary does not as such generate legal effects.

- · Summary list as pdf document
- · Summary list as xls file
- Multilingual legend for the summary list

(Excel格式)

多语种参考文件列表说明









# Finding the applicable directives 查找适用的指令

Download the list of harmonised standards

下载协调标准列表

List of European standardisation bo => 欧洲标准化机构列表 =>

https://standards.cencenelec.eu/dyn/w/f?p=CEN:5











### Design Risk Management 设计风险管理

Requirement 要求	Relevant Yes/no? 是否相关	Fulfilled by 如何符合
Requirement no. 1	YES/NO	Standard N, clause X
第一条要求	是/否	甲标准,第X条款
Requirement no. 2	YES/NO	Standard N, clause XX
第二条要求	是/否	甲标准,第XX条款
Requirement no. 3	YES/NO	Standard P, clause Y
第三条要求	是/否	乙标准,第Y条款
Requirement no. 4	YES/NO	Standard P, clause YY
第四条要求	是/否	乙标准,第YY条款
Etc. 等		









#### Testing 测试

Design risk management will produce list of test requirements (third column)

通过设计风险管理可以得到一个测试要求的清单 (第三列)

Involving test lab means extra control of risk assessment

让检测实验室参与进来意味着对风险评估的额外控制

But not obligatory for toys and electrical products (and others)

但对于玩具和电子电器 (以及其他) 产品这并非强制性 要求











# Documentation – the technical file (1) 文档——技术文件 (1)

#### Contents 内容

- Risk assessment
   风险评估
- A general description of the product, variants, and intended use.
  - 相关产品、类似产品及其预期用途的基本描述。
- Construction drawings 结构图
- Explanations for the above 上述内容的说明
- Results of calculations and investigations 计算的结果和调研











# Documentation – the technical file (1) 文档——技术文件 (1)

#### Contents 内容

- Risk assessment
   风险评估
- A general description of the product, variants, and intended use.
  - 相关产品、类似产品及其预期用途的基本描述。
- Construction drawings 结构图
- Explanations for the above 上述内容的说明
- Results of calculations and investigations 计算的结果和调研











# Documentation – the technical file (1) 文档——技术文件 (1)

#### Contents 内容

- Risk assessment
   风险评估
- A general description of the product, variants, and intended use.
  - 相关产品、类似产品及其预期用途的基本描述。
- Construction drawings 结构图
- Explanations for the above 上述内容的说明
- Results of calculations and investigations 计算的结果和调研











#### Contents 内容

- Risk assessment
   风险评估
- A general description of the product, variants, and intended use.
  - 相关产品、类似产品及其预期用途的基本描述。
- Construction drawings 结构图
- Explanations for the above 上述内容的说明
- Results of calculations and investigations 计算的结果和调研











#### Contents 内容

- Risk assessment
   风险评估
- A general description of the product, variants, and intended use.
  - 相关产品、类似产品及其预期用途的基本描述。
- Construction drawings 结构图
- Explanations for the above 上述内容的说明
- Results of calculations and investigations 计算的结果和调研











#### Contents 内容

- Risk assessment
   风险评估
- A general description of the product, variants, and intended use.
  - 相关产品、类似产品及其预期用途的基本描述。
- Construction drawings 结构图
- Explanations for the above 上述内容的说明
- Results of calculations and investigations 计算的结果和调研











### Contents:内容:

- Test reports for all applicable directives. 所有适用指令的检测报告。
- A list of the harmonised standards and other technical specifications that have been applied.
  - 一份使用的协调标准和其他技术规范的列表。
- A dated and signed copy of the EU Declaration of Conformity.
  - 一份标注了日期并签名的欧盟符合性声明。
- A copy of the user manual and the marking plate.
   用户手册和产品铭牌的副本。
- A description of the production control measures that the manufacturer has implemented
   —份制造商实施的生产控制方法的说明。
   — This initiative is funded







### Contents:内容:

- Test reports for all applicable directives.
   所有适用指令的检测报告。
- A list of the harmonised standards and other technical specifications that have been applied.
  - 一份使用的协调标准和其他技术规范的列表。
- A dated and signed copy of the EU Declaration of Conformity.
   一份标注了日期并签名的欧盟符合性声明。
- A copy of the user manual and the marking plate.
   用户手册和产品铭牌的副本。
- A description of the production control measures that the manufacturer has implemented
   —份制造商实施的生产控制方法的说明。
   — This initiative is funded







### Contents:内容:

- Test reports for all applicable directives. 所有适用指令的检测报告。
- A list of the harmonised standards and other technical specifications that have been applied.
  - 一份使用的协调标准和其他技术规范的列表。
- A dated and signed copy of the EU Declaration of Conformity.
   一份标注了日期并签名的欧盟符合性声明。
- A copy of the user manual and the marking plate.
   用户手册和产品铭牌的副本。
- A description of the production control measures that the manufacturer has implemented
   —份制造商实施的生产控制方法的说明。
   — This initiative is funded







### Contents:内容:

- Test reports for all applicable directives. 所有适用指令的检测报告。
- A list of the harmonised standards and other technical specifications that have been applied.
  - 一份使用的协调标准和其他技术规范的列表。
- A dated and signed copy of the EU Declaration of Conformity.
  - 一份标注了日期并签名的欧盟符合性声明。
- A copy of the user manual and the marking plate.
   用户手册和产品铭牌的副本。
- A description of the production control measures that the manufacturer has implemented
   —份制造商实施的生产控制方法的说明。

This initiative is funded by the European Union 本项目由欧盟提供资助







### Contents:内容:

- Test reports for all applicable directives. 所有适用指令的检测报告。
- A list of the harmonised standards and other technical specifications that have been applied.
  - 一份使用的协调标准和其他技术规范的列表。
- A dated and signed copy of the EU Declaration of Conformity.
  - 一份标注了日期并签名的欧盟符合性声明。
- A copy of the user manual and the marking plate.
   用户手册和产品铭牌的副本。
- A description of the production control measures that the manufacturer has implemented
   —份制造商实施的生产控制方法的说明。
   — This initiative is funded







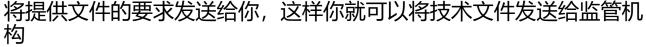
### Confidentiality 机密性

- Technical file = commercially sensitive information 技术文件=商业机密情报
- Only market surveillance authorities have the right to see it 只有市场监管机构才有权查阅
- EU importer must verify that it exists and deliver it on request 欧盟进口商必须确定其存在,并按要求提供

#### Tips:

#### 提示:

- Send table of contents to importer 将目录发送给进口商
- Have requests sent to you so you can send technical file to authorities
   将提供文件的要求发送给你,这样你就可以将技术文件发送给监管







### Final steps 最后一步

Products that **<u>DO</u>** require CE marking (e.g. toys, electrical products, machinery, tools, personal protective equipment and many others):

**需要**CE认证的产品(例如玩具、电子电器产品、机械类产品、工具类产品、个体防护装备和其他很多产品)

- Fill in and sign EU Declaration of Conformity
   填写并签署欧盟符合性声明
- Affix the CE mark 加贴CE标志











Training video 培训视频 => <a href="https://speac-project.eu/freetrainingservices/product-safety-and-ce-marking/">https://speac-project.eu/freetrainingservices/product-safety-and-ce-marking/</a>








	欧盟符合性声明	
制造商信息		
	厂名	
产品标识号	WC-201600	
	产品品类	
本声明由制证	造商全权负责发布。	
声明对象:		
	产品(型号、品类-如果可以请提供图片)	
上述声明对象	<b>教符合相关的欧盟协调法规</b> :	
参考号	名称	
<b>以本小师 /40</b>	************************************	
10 May 20 100 May 20	关的协调标准或符合性声明相关的技术规范):	
参考文件(相 参考	关的协调标准或符合性声明相关的技术规范): 名称	
10 May 20 100 May 20		
10 May 20 100 May 20		
3 - C - C - C - C		
参考	名称	
10 May 20 100 May 20	名称	
参考制造商代表签	名称	
参考制造商代表签	名称	
参考制造商代表签	名称	







Identification of product.
 产品标识号。









- Identification of product.
   产品标识号。
- Identification of manufacturer.
   制造商信息。











- Identification of product.
   产品标识号。
- Identification of manufacturer. 制造商信息。
- Detailed identification of the product.
   具体产品型号。


	欧盟	1符合性声明	
制造商信息			
		厂名 厂址	
产品标识号		产品品类	
本声明由制造	造商全权负责发布。		
声明对象:			
	产品(型号、品类	类-如果可以请提供图片)	
上述声明对象	符合相关的欧盟协	调法规:	
参考号	名称		
10 may 20 00 10 mg		合性声明相关的技术规范):	
参考文件(相:	关的协调标准或符合	合性声明相关的技术规范):	
10 may 20 00 10 mg		合性声明相关的技术规范):	
10 may 20 00 10 mg		合性声明相关的技术规范):	
参考	名称	合性声明相关的技术规范):	
参考	名称	合性声明相关的技术规范):	
10 may 20 00 10 mg	名称	合性声明相关的技术规范):	
参考制造商代表签	名称	合性声明相关的技术规范):	







- Identification of product.
   产品标识号。
- Identification of manufacturer.
   制造商信息。
- Detailed identification of the product.
   具体产品型号。
- List of all the applicable directives.
   所有适用指令清单。











- Identification of product.
   产品标识号。
- Identification of manufacturer.
   制造商信息。
- Detailed identification of the product.
   具体产品型号。
- List of all the applicable directives.
   所有适用指令清单。
- List of the relevant harmonised standards.
   相关协调标准清单。



	欧盟符合性声明	
制造商信息		
	厂名	
产品标识号	厂址	
, majoret 3	产品品类	
本声明由制证	造商全权负责发布。	
声明对象:		
	产品(型号、品类-如果可以请提供图片)	
上述声明对第	及符合相关的欧盟协调法规:	
参考号	名称	
<b>总影文件(组</b>	<b>学的协调标准或符合性高照相学的技术视荡)</b> ·	
A COUNTY OF THE PARTY OF THE PA	关的协调标准或符合性声明相关的技术规范):	
参考文件(相 参考	关的协调标准或符合性声明相关的技术规范): 名称	
A COUNTY OF THE PARTY OF THE PA		
A COUNTY OF THE PARTY OF THE PA		
A COUNTY OF THE PARTY OF THE PA		
参考	名称	
参考制造商代表签	名称	
参考	名称	
参考制造商代表签	名称	
参考制造商代表签	名称	







- Identification of product.
   产品标识号。
- Identification of manufacturer.
   制造商信息。
- Detailed identification of the product.
   具体产品型号。
- List of all the applicable directives.
   所有适用指令清单。
- List of the relevant harmonised standards.
   相关协调标准清单。
- Signature of the manufacturer.
   制造商签名。



Link to regulation 765/2008 第765/2008号法规 的链接 => <a href="https://eur-lex.europa.eu/legal-content/EN/TXT/PDF/?uri=CELEX:32008R0765">https://eur-lex.europa.eu/legal-content/EN/TXT/PDF/?uri=CELEX:32008R0765</a> &from=DA

	欧盟符合性声明	
制造商信息		
	厂名 厂址	
产品标识号	产品品类	
本声明由制	造商全权负责发布。	
声明对象:		
	产品(型号、品类-如果可以请提供图片)	
上述声明对象	政符合相关的欧盟协调法规:	
参考号	名称	
参考文件(相	关的协调标准或符合性声明相关的技术规范	<u>s</u> ):
参考文件(相	关的协调标准或符合性声明相关的技术规范 名称	5):
16 may 10 100		5):
16 may 10 100		5):
16 may 10 100		5):
16 may 10 100	名称	5):
参考	名称	5):
参考制造商代表金	名称	5):








## Affix CE-mark to product 产品上加贴CE标志

Format of CE-mark is found in regulation 765/2008, Annex II => <a href="https://eur-lex.europa.eu/legal-content/EN/TXT/PDF/?uri=CELEX:32008R0765&from=DA">https://eur-lex.europa.eu/legal-content/EN/TXT/PDF/?uri=CELEX:32008R0765&from=DA</a>

CE标志的格式见第765/2008号法规中的附件II=> https://eur-lex.europa.eu/legal-content/EN/TXT/PDF/?uri=CELEX:32008R0765&from=DA











## Case study, toy 案例研究——玩具





### Which Standard, Toys 玩具,适用哪个标准

Legislation = Toys Safety Directive => <a href="https://eurlex.europa.eu/legal-content/EN/TXT/?uri=CELEX:32009L0048">https://eurlex.europa.eu/legal-content/EN/TXT/?uri=CELEX:32009L0048</a>

- EN 71-series safety requirements for toys EN 71系列标准——玩具安全要求
- EN 62115 electrical toys EN 62115——电玩具

Video on standards for toys => 玩具标准讲解视频=> <a href="https://speac-project.eu/freetrainingservices/overview-of-the-directives-and-harmonised-standards-for-toys/">https://speac-project.eu/freetrainingservices/overview-of-the-directives-and-harmonised-standards-for-toys/</a>











### 欧盟玩具指令和协调标准概述











## Design Risk Management, Toys 设计风险管理——玩具

Requirement 要求	Relevant Yes/no? 是否相关	Fulfilled by 如何符合
1) Toys and their parts must have the requisite mechanical strength and stability 玩具及其部件必须具有足够的机械强度和稳定性	YES 是	EN 71-1, clause 85. Drop test EN 71-1, 第85条, 跌落测试
2) Accessible partws must be designed to prevent injury 可触及的部件的设计应避免产生伤害		
3) Toys must be designed so moving parts do not present a risk 玩具设计应避免活动部件产生风险		



# The technical file for toys – more information 玩具的技术文件——更多信息

SPEAC Knowledge video SPEAC大讲堂视频=> <a href="https://speac-">https://speac-</a>

<u>project.eu/freetrainingservices/the-technical-file-for-toys-and-what-it-needs-to-contain/</u>

















# Case study, electrical product 案例研究——电子电器产品





### Which directive(s)? 哪条指令?

SPEAC decision tree for electrical products SPEAC 针对电子电器产品开发的决策树工具

https://speacproject.eu/freetrainingservices/how-toselect-the-applicable-directives-andstandards-for-an-electrical-product/







Electrial toy, medical device, machinery or socket? 是电玩具,医疗器械,机械设备还是插座?

Cannot handle in this tool 这个工具不适用

With radio receiver or transmitter (bluetooth, wifi)?

是否有无线接收器或发射器(蓝牙, wifi)

RED《无线电设备指令》, RoHS 《电气、电子设备中限制使用某些 有害物质指令》, WEEE《废弃电子 电气设备指令》

Connected to AC mains? 是否连接交流电?

No

Yes 是

Yes

是

No 、否

LVD《低电压指令》, EMC《电磁兼容指令》, RoHS《电气、电子设备中限制使用某些有害物质指令》, WEEE《废弃电子电气设备指令》

EMC《电磁兼容指令》, RoHS《电气、电子设备中限制使用某些有害物质指令》, WEEE《废弃电子电气设备指令》GPSD《通用产品安全指令》



## Which Standard, Electrical Products 电子电器产品,适用哪个标准

Electrical products (most common product categories):

电子电器产品(最常见的一类产品):

- EN 60335-series electrical appliances EN 60335系列标准——电器产品
- EN 60598-series luminaires. EN 60598系列标准——灯具
- EN 62368-1 electronics EN 62368-1——电子产品











More information in the video on the decision tree method (link on previous slide)

视频中有关决策树方法的更多信息 (链接在上一张幻灯片上)







### **CENELEC Guide 32 Risk Management**

欧洲电工标准化委员会的《32号指南》:风险管理

Requirement 要求	Relevant Yes/no? 是否相关	Fulfilled by 如何符合
A.4 Protection against electrical hazards A.4 电气伤害防护		
a) leakage current 泄露电流		
b) energy supply 电源		
c) stored charges 存储电荷		
d) arcs 电弧		









# The technical file for electrical products – more information 电子电器产品的技术文件——更多信息

SPEAC training video SPEAC知识大讲堂相关视频=> https://speacproject.eu/freetrainingservices/how-toprepare-a-qualified-technical-file/












## Post-market product safety monitoring activities 上市后产品安全监督





# Examples of product safety monitoring activities 产品安全监督案例

### Examples 案例:

- Production control scheme 生产控制计划
- Consumer complaints register and procedure for investigation of consumer complaints
  - 消费者投诉登记和消费者投诉调查程序

















## Things go wrong – how to discover 出现问题——如何发现

- During production control 进行生产控制时
- Consumer complaints
   消费者投诉
- Market surveillance 市场监管
- Accident or fire 事故或火灾











### Why do things go wrong? 为什么会出问题?

#### Root causes 根本原因:

- Overlooked hazard, product unsafe from beginning
   忽视危险,产品从一开始就不安全
- Product changed after initial test 初始测试后产品发生了变更
- Product used differently than intended 产品没有按预期方式使用





## Input control of suppliers' deliveries 针对供应商交货时的进货控制

Checklist, example:

清单示例:









Checklist for component XX	XX零部件的清单
Date 日期:	
Test engineer 测试工程师:	
Identification of batch 批次号:	
Photograph of original	Photograph of
component:	inspected component:
原始零部件的照片:	受检零部件照片
Observed differences: 可见差异:	
Conclusion (reject or pass) 结论 (拒收或通过)	
Test engineer's signature 测试工程师签名	

### Logfile 日志文件

- Date 日期
- Description 描述
- Assessment 评价
- Test reports or other investigations 检测报告或其他调查报告
- Impact on technical documentation 对技术文件的影响
- Impact on declaration of conformity 对符合性声明的影响
- When did the change take effect 变更何时开始生效

















## Obligation to take action 采取行动的义务

Remove the risk from the consumer: 为消费者消除风险:

- EU importer's obligation! 欧盟进口商的义务!
- Recalling the product 召回产品
- Replacing the product 替换产品
- Repairing the product (if possible) 维修产品 (如可行)

The Chinese manufacturer can (and should) help the importer 中国制造商可以(而且应该)帮助进口商











### Corrective Actions Guide 整改措施指南

Contents

https://www.prosafe.org/images/KB/Corrective-Action-Guide-Full.pdf

欧洲河 Consumer Prod	肖费品安全 luct Safety in Europe
CORRECTIV	E ACTION GUIDE
整改	措施指南
PROSAFE Bold Actions Best Practice	Guidelines for Businesses to manage Product Recalls & Other Corrective Actions

Ou	tune	
1	Aim (	of the Guide
2	Scope	e
Ob	ligatio	ns of producers and distributors
Ob	ligatio	ns of Member States
3	Prepa	aring Corrective Action strategy
	3.1	Establish your policy
	3.2	Agree your action plan
		3.2.1 A Corrective Action team
		3.2.2 Monitoring procedures
		3.2.3 A product traceability plan
		3.2.3.1 A way of identifying affected products
		3.2.3.2 A consumer database
		3.2.3.3 A supplier database
		3.2.4 Technical documentation
		3.2.5 Communication and contact lists
		3.2.5.1 Contacts in your company
		3.2.5.2 Contacts in other organisations
		3.2.5.3 Service providers
		3.2.6 Risk assessment and Corrective Action procedures
4	Asses	ssing the risk
	4.1	Identify the hazard
	4.2	Estimate the level of risk
5	Mana	iging Corrective Action
	5.1	Decide what action is needed
	5.2	Inform the market surveillance authorities
	5.3	Trace products and their owners
		5.3.1 Products
		5.3.2 Owners
	5.4	Setup a communication programme
	5.5	The communication message and who to contact?
	5.6	How to communicate the message
	5.7	Deal with consumers
	5.8	Communicate with other people
	5.9	Carry out the Corrective Action
		5.9.1 Collect products
		5.9.2 Correct the products
		5.9.3 Disposal of products
	5.10	Monitor progress
6		ning from experience
•	6.1	How can we stop it happening again?

Annex A	- Example of a good Corrective Action announcement	2
Annex B	- European Information Sources	30
Annex C	- National Market Surveillance Authorities	3
Annex D	- Contributors	34
Annex E	- Risk Estimation and Evaluation	3!
E.1	Assessing the risk	3!
	Sensitivity analysis	4
E.2	Example	4
	Folding chair	4

### online survey 在线问卷调查









• If you want the certificate & training material (PPT), please answer all questions and provide your contact!

如需本次线上培训的**证书**和**讲义PPT**, 请您**回答问卷上的所有问题**, 并留下您的**姓名和联系方式**!谢谢!

1. 点击**小鹅通讨论区**上带问卷二维码的图片,长按识别,进入答题页面

Press and extract the QR code provided in the **chat-bar** (Xiaoetong) which leads you to the questions



2. 回答问题 (勾选)
Answer the questions (tick)



3. 提交答案。关闭"问卷"窗口, 回到培训的直播间 Submit answers, close Wenjuanxing window, return to live

电子邮箱(接收证书和培训讲义使用):

是否想要發	東取SPEACI	项目信息:		
○ 是的	,我想从SP	PEAC项目获得	更多信息	
		的个人信息安 不会转发给任		人信息







### Questions and answers 问答环节





This initiative is funded by the European Union 本项目由欧盟提供资助







# Welcome to SPEAC Website and WeChat Account 欢迎访问SPEAC 网站,关注微信公众号

### www. speac-project.eu

- ✓ All SPEAC trainings
  SPEAC所有培训
- ✓ SPEAC Knowledge SPEAC知识大讲堂视频
- ✓ SPEAC study reports and other useful resources 项目研究报告及其他有用资源

Free for watching or sharing for educational purpose. 全部免费观看或用于教育目的的分享。



SPEAC WeChat Account | SPEAC微信公众号: 中欧消费品安全项目SPEAC



Welcome to follow! **欢迎扫码关注!** 







### **Special thanks to:**

### 特别鸣谢:

- EU Project Innovation Centre (Chengdu) 欧盟项目创新中心(成都)
- International Trade Promotion Committee of Sichuan Province 四川省贸促会
- Chengdu Customs District 成都海关
- Administration for Market Regulation of Chengdu 成都市市场监督管理局
- International Trade and Modern Logistics Development Bureau of Qingbaijiang District of Chengdu 青白江区国际贸易和现代物流发展局







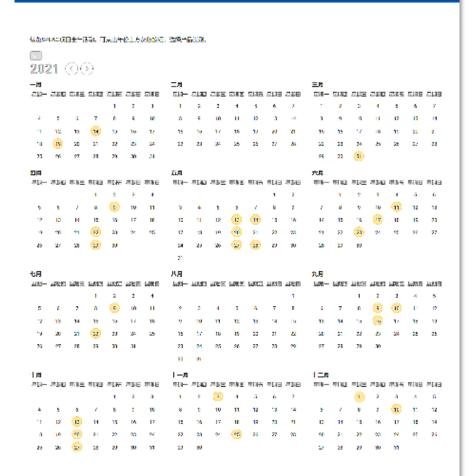


### Closing remarks 结束语

- Thank you very much for attending the webinar! 非常感谢各位参加此次线上培训!
- Certificates and PPT will be sent through email! 本次培训的证书和讲义将通过您在调查问卷中提供的电子邮件发送给您!
- Average 2-4 SPEAC trainings will be conducted every month in 2021!
   SPEAC项目今年每月均有2-4场培训,敬请关注!



#### SPEAC活动日历 SPEAC EVENT CALENDAR











### Contact us 联系我们

#### Safe non-food consumer products in the EU and China (SPEAC) 中欧消费品安全提升项目

Tayuan Diplomatic Office Building 1-13-1 14 Liangmahe Nanlu, Chaoyang District100600 Beijing, PR China 中国北京市朝阳区亮马河南路14号塔园外交办公楼1-13-1,邮编100600

Email: <u>contact@speac-project.eu</u> (邮箱)
Website: <u>www.speac-project.eu</u> (网站)

WeChat: 中欧消费品安全项目SPEAC

This initiative is funded by the European Union 本项目由欧盟提供资助

## Chengdu Institute of Standardization 成都市标准化研究院

Address: No.138 Yipingtianxia Street, Chegndu

地址:成都市一品天下大街138号

网址: <a href="http://www.cdbzh.com/">http://www.cdbzh.com/</a>

Contact: <a href="mailto:cs@emtek.com.cn">cs@emtek.com.cn</a>

### National South Asian Standardization (Chengdu) Research Center

#### 国家南亚标准化 (成都) 研究中心

Address: No. 21-24, 8th Floor, China-Europe Center, 1577# Middle Section of Tianfu Avenue, Chengdu, Sichuan, P. R. China

地址:成都市高新区天府大道中段1577号中

国-欧洲中心8楼21-24号



Wechat微信公众号